
When faced with a calculation problem, encourage your child to ask....


- Can I do this in my head?
- Could I do this in my head using drawings or jottings to help me?
- Do I need to use a written method?
- Should I use a calculator?



Also help your child to estimate and then answer. Encourage them to ask.....

Is the answer sensible?

HELP YOUR CHILD WITH MENTAL MATHS AT



By the end of Key Stage 2 children should have developed understanding of numbers up to 1 million.

They should be able to add and subtract whole numbers of any size.

They should be able to multiply whole numbers by any number up to 99 and divide whole numbers by a single digit.

They should have an understanding of fractions, decimals and percentages and their equivalences.

They should understand different types of numbers such as square, cube, triangular, prime and negative numbers.

They should be able to calculate shopping bills, change and % discount.

MENTAL MATHS STRATEGIES WE USE

- ♦ Counting on/counting back including counting in decimals, fractions and below zero
- Re-ordering numbers to make the calculations easier
 - when adding several numbers

Look for numbers which make multiples of $10 \rightarrow 14 + 6 = 20$

Look for doubles \rightarrow 9 + 9 = 18 so 20 + 18 = 38

When multiplying

 5×18 is the same as 18×5

♦ Rounding and adjusting

This strategy is useful when adding or subtracting numbers that are close to a multiple of 10,100 or 1000:

e.g. 870 + 190

is the same as

870 + 200 - 10

(190 is rounded to 200 and then adjusted by subtracting 10)

This strategy is also useful when multiplying:

e.g. 7 packets of biscuits @ £1.95

This can be calculated by rounding £1.95 to £2 multiplying by 7 (£2 \times 7 = £14) and then adjust the answer by taking away 35p (7 \times 5p)

♦ Partitioning

This strategy involves splitting a number into hundreds, tens and units:

e.g. 470 + 220

is the same as

470 + 200 + 20

520 - 150

is the same as

520 - 100 - 50

In these calculations we keep the first number as it is and partition the second number. Sometimes it can be helpful to partition both numbers:

e.g.

460 + 260

is the same as

400 + 200 + 60 + 60

Partitioning is also very useful when multiplying:

e.g.

76 x 3

is the same as

 $(70 \times 3) + (6 \times 3)$

♦ Using Inverse Operations

This strategy involves using the relationship between addition and subtraction and also the relationship between multiplication and division:

e.g.

 $2.0 - 1.7 \rightarrow 1.7 + \square = 2.0$

 $41 \div 7 \rightarrow 7 \times 5 + \square = 41$

 $5041 \div 7 = 5 \text{ rem } 6$

Talk to your child about how you work things out

Ask your child to explain their thinking.



USEFUL LANGUAGE

percentage decimal negative equivalences remainder quotient improper fraction mixed number simplify numerator square prime denominator cube tenth triangular hundredth

QUICK RECALL

During KS2 children work to develop quick recall of number facts which include:

- Multiplication facts for all times tables from 2 to 10 (P5)
- Division facts corresponding to tables of times 2 up to times 10 (P5)
- ♦ Fraction/decimal/percentage equivalences (P6/7)

e.g.
$$\frac{1}{4}$$
 = 0.25% = 25% $\frac{2}{4}$ = 0.4 = 40%

♦ Square numbers up to 12²

e.g.
$$7^2 = 7 \times 7 = 49 \text{ (P6/7)}$$

♦ Cubes of numbers 1 - 5 and 10 (P6/7)

e.g.
$$5^3 = 5 \times 5 \times 5 = 125$$

Children also need to be able to use their multiplication to help them work out division facts with remainders:

Knowing $4 \times 6 = 24$ helps them work out that $27 \div 4 = 6$ rem 3

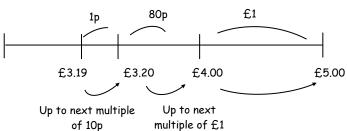
It is also important that children can use facts that are Quick Recall to work out new facts:

e.g.
$$8 \times 3 = 24$$
 so $80 \times 3 = 240$
 $9 \times 7 = 63$ so $90 \times 70 = 6300$
 $6 \times 8 = 48$ so $0.6 \times 8 = 4.8$

This strategy is also very useful in money calculations where finding change can be worked out by counting on:

e.g. I buy a sandwich at £3.19. How much change do I get from £5?

£3.19 +
$$1p$$
 = £3.20
£3.20 + $80p$ = £4.00
£4.00 + £1 = £5.00



The change is £1.81

♦ Using Factors

When multiplying knowing how to double and halve numbers can be very useful to help with mental calculations:

e.g. 33×4 is the same as $33 \times 2 \times 2$ or $66 \times 2 = 132$

Using multiples of 10 as a factor of one of the numbers is also useful.

 70×9 is the same as $7 \times 10 \times 9$ or $63 \times 10 = 630$

♦ Using Equivalence

This strategy involves knowing the most suitable form of fractions, decimals or percentages to use for a calculation:

e.g 25% of £2.40 is the same as $\frac{1}{4}$ of £2.40 which can be calculated by halving and halving again

$$\frac{1}{2}$$
 of £2.40 = £1.20 $\frac{1}{2}$ of £1.20 = 60p so $\frac{1}{4}$ of £2.40 is 60p

When working with percentages near the end of P6 and during P7 we encourage pupils to use mental strategies such as halving and dividing by 10:

e.g. to find:

75%
$$\rightarrow$$
 halve the number (50%), halve it again (25%) and add the two answers together (50% + 25%)

90%
$$\rightarrow$$
 find 10% and subtract answer from original amount (100% - 10%)

ROUNDING AND ESTIMATING

It is important that children can use rounding appropriately in order to estimate the answer to a calculation.

- ♦ Round numbers to the nearest:
 - 10
 - 100
 - 1000 to help make sensible estimates for calculations
- Round decimal numbers to the nearest whole number:

Examples of estimated calculations:

$$61 \times 88 \rightarrow 60 \times 90 (5400)$$

$$12.9 \times 2.9 \rightarrow 13 \times 3 (39)$$

How many boxes of chocolates costing £3.99 can be bought with £20?

OTHER IDEAS

- ♦ Look at timetables
 - Ask your child to work out how long the journey between two places will take.
 - Use a TV Guide and work out how long a programme lasts.
- ♦ Shopping
 - Look at offers:
 - e.g. If packets of biscuits in a "3 for 2" offer costs £1.20 per packet how much will a packet actually cost if you use this offer?
 - Biscuits cost £1.80. The cost is reduced by 25%. How much do the biscuits cost.
- Target Number
 - Choose 4 numbers e.g. 2 7 5 4

 Can you use these numbers to make a target number?

 e.g. $24 = (7 + 5) \div 2 \times 4$
 - Use mental strategies for keeping scores in a game of darts.